

- 1. Please read the instructions carefully.
- 2. Please use blue or black pen to fill in the questionnaire.
- 3. Please check you have answered all the appropriate questions.
- 4. Return your completed questionnaire in the reply-paid envelope provided.

Contacting Lancashire County Council



2

Have you contacted Lancashire County Council in the last 12 months with a problem, query or request for information? PLEASE TICK ONE BOX ONLY

Yes 30% → GO TO Q2

No 69% **→ GO TO Q14**

Don't know/can't remember 1%	• GO TO Q14
------------------------------	-------------



b) And which one service or department did you contact most recently?

PLEASE TICK AS MANY AS APPLY IN COLUMN A AND ONE BOX IN COLUMN B

	a) Contacted in the last year	b) Contacted most recently
Trading Standards	7%	13%
Welfare Rights	4%	10%
County Information Centres	5%	11%
Social services	16%	21%
Education services	12%	15%
Planning services	11%	18%
Libraries	13%	30%
Museums and galleries	2%	8%
Country parks or picnic sites	2%	7%
Other (PLEASE WRITE IN THE BOX)		
	26%	27%
Can't remember	1%	5%

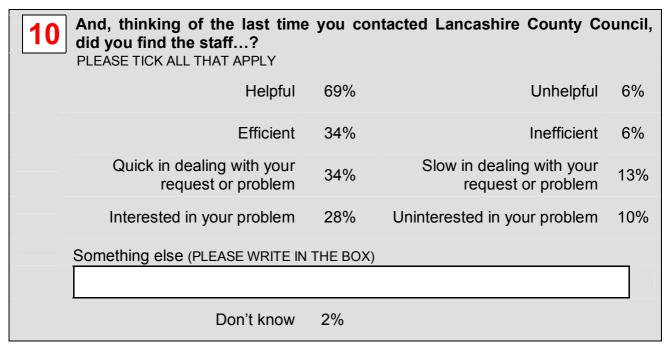
3 And, how many months ago did you last cor Council? PLEASE WRITE IN THE BOX	ontact Lancashire Cou	nty
months		
Can't remember		
Now, thinking about the last time you contacted La	ancashire County Coun	cil.
4 why did you contact them? PLEASE TICK AS MANY AS APPLY	······	,
Ask for informat	ation 36%	
Ask for advice/h	/help 34%	
Make an enqu	quiry 25%	
Apply for a service/regis	ister 10%	
Report an issue/probl	blem 30%	
Make a compla	plaint 15%	
Make a suggestion about a serv	rvice 3%	
Something else (PLEASE WRITE IN THE B	BOX)	
Can't remem	mber 4%	
Don't kn	now 3%	
5 How did you last get in contact with Lancashire Co PLEASE TICK ONE BOX ONLY	ounty Council?	
By phone	e 70% → GO TO Q6	
In person	14% → GO TO Q6	
By letter	r 7% → GO TO Q9	
By fax	c 0% → GO TO Q9	
By e-mail	I 5% → GO TO Q9	
By website	e 1% → GO TO Q9	
Through a county councillor	r 1% → GO TO Q11	
Through someone else	e 0% → GO TO Q11	
Something else (PLEASE WRITE IN THE BOX))	
	→ GO TO Q11	
Can't remember	· · · · · · · · · · · · · · · · · · ·	
Don't know	1% → GO TO Q11	

6	6 Still thinking about the last time you dealt with the council, was your query or problem resolved by the first person you discussed it with? PLEASE TICK ONE BOX ONLY					
	Yes	54%				
	No	41%				
	Don't know/can't say	6%				

7	How many different people did you speak to about your query or problem during your call/visit (not including the receptionist)? PLEASE TICK ONE BOX ONLY					
	One	55%	Five	1%		
	Two	29%	Over five	1%		
	Three	7%	Don't know	5%		
	Four	3%				

8	Was your query or problem resolved <u>eventually</u> during this first call/visit? PLEASE TICK ONE BOX ONLY				
	Yes	56%			
	No	39%			
	Don't know	6%			
And was potting hold of the right nonean 2					

9	And, was getting hold of the right person? PLEASE TICK ONE BOX ONLY					
	Easy	54%				
	Neither easy nor difficult	32%				
	Difficult	14%				



11	Were you satisfied or dissati Lancashire County Council? PLEASE TICK ONE BOX ONLY	sfied with	the final outcome of conta	acting
	Very satisfied	37%	Fairly dissatisfied	5%
	Fairly satisfied	27%	Very dissatisfied	8%
	Neither satisfied nor dissatisfied	7%	It is still not resolved	16%

12	How easy or difficult was it to Council? PLEASE TICK ONE BOX ONLY	find out how to contac	t Lancashire Co	ounty
	Very easy	46%	Fairly difficult	6%
	Fairly easy	38%	Very difficult	1%
	Neither easy nor difficult	8%	Don't know	1%

Please tell us why you say this. PLEASE WRITE IN THE BOX

	14	How important, if at all, is each of the following to you when you contact the council?
-		PLEASE TICK ONE BOX FOR EACH FACTOR

	Very important	Fairly important	Neither important nor unimportant ₍₃₎	Fairly unimportant	Very unimportant	Don't know
The helpfulness of staff	87%	10%	1%	0%	0%	1%
The politeness of staff	69%	26%	3%	0%	0%	1%
How carefully staff listen to you	84%	13%	1%	0%	0%	1%
The efficiency of staff	78%	19%	1%	0%	0%	1%
The clarity of the information provided	83%	15%	1%	0%	0%	1%
The accuracy of the information provided	90%	8%	1%	0%	0%	1%
How easy it is to get hold of the right person	76%	19%	1%	0%	1%	2%

Which, if any, of the following would make it easier for you to with Lancashire County Council? PLEASE TICK ALL THAT APPLY	get in touch
A single advertised telephone number	56%
Opening offices on Saturday mornings	34%
Longer opening hours during the week	31%
Local neighbourhood 'help points'	28%
Better access by email or the internet	28%
More opps to talk to county councillors	24%
Touch screens / electronic access points	17%
Better access for the hard-of-hearing	8%
Textphone services	4%
Publications in other languages	3%
Minicom services	1%
Something else (PLEASE WRITE IN THE BOX)	
Don't know	5%
None of these	4%

16 How interested, if at all, are you in using the following devices to access Lancashire County Council information and services?

PLEASE TICK ONE BOX FOR EACH DEVICE Very Fairly Not very Not at all interested interested interested interested Don't know (1) (2) (3) (4) (5) 8% 4% 3% Customer helpline 42% 43% Mobile phone (connected to 4% 11% 34% 45% 5% the internet) Personal computer (connected 28% 34% 14% 21% 3% to the internet) **Digital Interactive Television** 6% 17% 27% 44% 5% 5% 19% 28% 41% 7% Electronic kiosks

Contacting your district, borough or city council

We would now like you to think about contacting your local district, borough or city council.

17	Have you contacted your district, borough of months with a problem, query or request for in PLEASE TICK ONE BOX ONLY		in the last 12			
	Yes 46% → GO TO Q18					
		No 52% -	→ GO TO Q23			
	Don't know/can't rem	ember 1% -	→ GO TO Q23			
18	a) Which services or departments have you co months in your district, borough or city counc		ast 12			
	b) And which <u>one</u> service or department in you council did you contact most recently?	ır district, boro	ugh or city			
	PLEASE TICK AS MANY AS APPLY IN COLUMN A AND C	NE BOX IN COLUI	MN B			
		a) Contacted in	b) Contacted			
		the last year	most recently			
	Housing or Council Tax benefit	15%	23%			
	Payments (eg Council Tax or parking fines)	6%	16%			
	Planning applications	10%	18%			
	Housing	4%	8%			
	Local leisure centres	4%	11%			
	Refuse collection	29%	54%			
	Pavements and roads	7%	16%			
	Services for elderly people	2%	5%			
	Recycling facilities	14%	32%			
	Other (PLEASE WRITE IN THE BOX)					
		7%	7%			
	Can't remember	2%	2%			
19	And, how many months ago did you last con city council? PLEASE WRITE IN THE BOX	itact your distr	ict, borough or			
	months					
	Can't remember					

_ ci	Now thinking about the last time you contacted your tity council, why did you contact them? THEASE TICK AS MANY BOXES AS APPLY	district, borough or
	Report and issue/problem	39%
	Ask for information	28%
	Make an enquiry	26%
	Ask for advice/help	25%
	Make a complaint	25%
	Apply for a service/register	10%
	Make a suggestion about a service	3%
_	Something else (PLEASE WRITE IN THE BOX)	
	Can't remember	1%
	Don't know	1%

21 How did you last get in contact with your district, borough or city council? PLEASE TICK ONE BOX ONLY				
	By phone	72%		
	In person	13%		
	By letter	6%		
	By email	4%		
	Through a councillor	1%		
	Through someone else	1%		
	By website	1%		
	By fax	0%		
	Something else (PLEASE WRITE IN THE BOX)			
	Can't remember	1%		
	Don't know	1%		

22	And overall how satisfied or dissatisfied were you with the final outcome of contacting your district, borough or city council? PLEASE TICK ONE BOX ONLY				
	Very satisfied 34%				
	Fairly satisfied				
	Neither satisfied nor dissatisfied	8%			
	Fairly dissatisfied8%Very dissatisfied11%				
	It is still not resolved	9%			

Buying goods and services online

23

Have you ever made a payment online using your debit or credit card details? This can be for any goods or services you have ever purchased. PLEASE TICK ONE BOX ONLY

	Yes	52%
	No	48%
Don'i	t know	0%

24 If you needed to pay for goods or services provided by Lancashire County Council, would you make a payment online using your debit or credit card? PLEASE TICK ONE BOX ONLY

Yes	46%
No	45%
Don't know	9%

Road safety

In this section we would like your views on road safety and educating people to be safe on our roads.

25 How many years ago did you pass your driving/ridin PLEASE TICK ONE BOX ONLY	ig test?	
Less than 10 years	9%	→ GO TO Q26
10-19 years	18%	→ GO TO Q26
20-29 years	22%	→ GO TO Q26
30-40 years	19%	→ GO TO Q26
More than 40 years	17%	→ GO TO Q26
I hold a Provisional Driving Licence	4%	→ GO TO Q26
I have never had a driving licence	10%	→ GO TO Q29

26	Still thinking about your licence, which of the following vehicles are you able to drive/ride on your full/provisional licence? PLEASE TICK AS MANY AS APPLY IN EACH COLUMN				
		Full licence	Provisional licence		
	Car	100%	54%		
	Large goods vehicle (LGV)	6%	10%		
	Motorcycle	18%	54%		
	Minibus	17%	12%		

27	27 What types of driver/rider training, if any, have you ever had since passing your driving test? PLEASE TICK AS MANY AS APPLY				
	Advanced driver training	9%			
	Speed Awareness Course	7%			
	Company fleet training	5%			
	MIDAS (minibus training)	5%			
	Refresher driver training	4%			
	Pass Plus	2%			
	Pre Pass Support Scheme	0%			
	Other (PLEASE WRITE IN THE BOX)				
	None of these	74%			



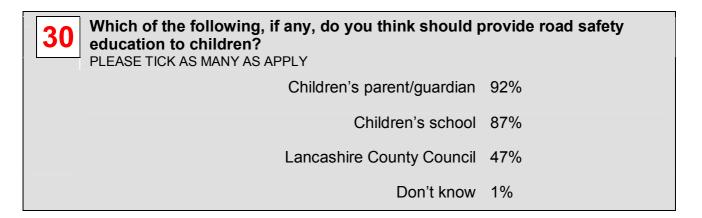
When, if at all, will you to take some driver/rider training in the future? PLEASE TICK ONE BOX ONLY

Within 6 months	3%
6-12 months	2%
1-2 years	2%
More than 2 years	2%
None	43%
Don't know	48%



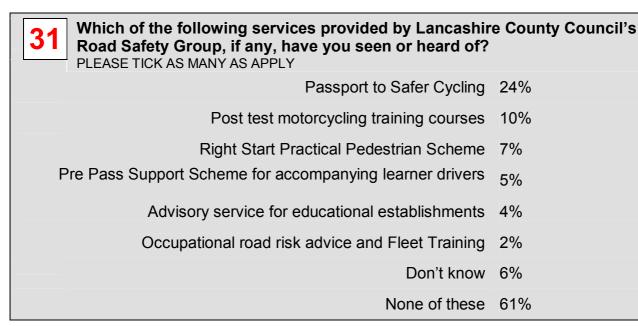
How much to you agree or disagree with each of the following...? PLEASE TICK ONE BOX FOR EACH STATEMENT

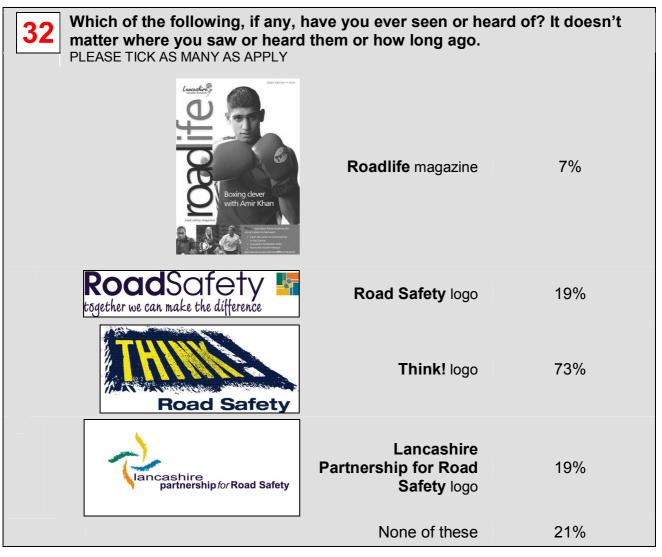
	Definitely agree	Tend to agree	Tend to disagree	Definitely disagree	Don't know
Road safety education and training is an important part of a child's development	89%	10%	1%	0%	0%
Road safety education and training is an important part of a child's development	66%	27%	4%	1%	2%



Road Safety Group

We would now like to ask you some questions on the Road Safety Group.





a) From which of these sources, if any, do yo road safety information for Lancashire?	a) From which of these sources, if any, do you <u>currently</u> find out about road safety information for Lancashire?				
b) And from which, if any, would you prefer to information for Lancashire? PLEASE TICK AS MANY AS APPLY IN EACH COLUMN					
	a) <u>Currently</u> find out	b) <u>Prefer</u> to find out			
Local newspapers	46%	51%			
Television	40%	44%			
Radio	33%	36%			
Leaflets	29%	36%			
Magazines	14%	17%			
School/college	13%	22%			
Websites	6%	22%			
Exhibitions	4%	10%			
Other (PLEASE WRITE IN THE BOX)					
	1%	1%			
None of these	20%	8%			

Living in Lancashire

Finally we would like to ask you some questions about the area in which you live, and about Lancashire County Council and its services.

34	Do you agree or disagree that you can influence decisions affecting your local area? PLEASE TICK ONE BOX ONLY						
	Strongly agree	8%					
	Tend to agree	29%					
	Neither agree nor disagree	22%					
	Tend to disagree	26%					
	Strongly disagree	9%					
	Don't know	6%					

35	Thinking about the neighbourhood you live in, <u>how safe</u> would you say you feel on your own in each of the following situations <u>during the day</u>? PLEASE TICK ONE BOX FOR EACH SITUATION ONLY						
		Very safe	Fairly safe	Slightly unsafe	Very unsafe	Don't know/ unsure	
	Your own home	59%	37%	3%	1%	0%	
	Using public transport	18%	56%	15%	2%	9%	
Out a	nd about in the nearest town centre	15%	58%	21%	5%	1%	

36

37

And how safe would you feel on your own in each of these situations after dark? PLEASE TICK ONE BOX FOR EACH SITUATION ONLY

	Very safe	Fairly safe	Slightly unsafe	Very unsafe (4)	Don't know/ unsure (5)
Your own home	50%	44%	5%	1%	0%
Using public transport	5%	32%	38%	17%	9%
Out and about in the nearest town centre	3%	23%	40%	33%	2%

Thinking about Lancashire County Council, how much do you agree or disagree with each of the following statements ...?

PLEASE TICK ONE BOX FOR EACH STATEMENT						
	Strongly agree	Tend to agree	Neither agree nor disagree (3)	Tend to disagree	Strongly disagree	Don't know
Overall, the quality of county council services is good	5%	54%	27%	9%	1%	4%
I feel I can trust Lancashire County Council	4%	30%	44%	13%	4%	5%
The county council gives residents good value for money	2%	29%	37%	22%	5%	5%
The county council is not relevant to me	2%	11%	26%	30%	26%	5%

For each of the following, do you agree or disagree that Lancashire County 38 Council speaks up for Lancashire and its people?

	EACH STATE	

	Definitely agree	Tend to agree	Tend to disagree	Definitely disagree	Don't know
Lancashire County Counc up for Lancashire and its the <u>Nc</u>	•	51%	11%	3%	21%
Lancashire County Counc up for Lancashire and it <u>r</u>	•	32%	21%	5%	38%
Lancashire County Counc up for Lancashire and its	•	15%	19%	9%	54%

Please return the questionnaire in the reply paid envelope. Thank you for being part of Life in Lancashire.

Life in Lancashire, Lancashire County Council, Freepost PR864, PRESTON, PR1 8BR



